



The lifting steps implementation

Second generation wavelets



Introduction



- The idea of lifting
- Mathematical context
- The filter-bank side
- Polyphase representation
- Features
- Conclusions
- Reference: "Factoring wavelet transforms into lifting steps", I. Daubechies, W. Sweldens, 1996
 - Available on line

VP of Bell Labs' Alcatel-Lucent Ventures





Professor, Princeton University







- New philosophy in Biorthogonal wavelet construction
- Sweldens, ~95
- Both linear and non-linear wavelets
 - Integer implementation enabling lossless coding





Biorthogonal basis:why?

- FIR orthonormal filters: no symmetry
 - (except Haar filter)
- FIR biorthogonal filters: symmetry
 - linear phase
 - better boundary conditions





Basis oh the Hilbert space

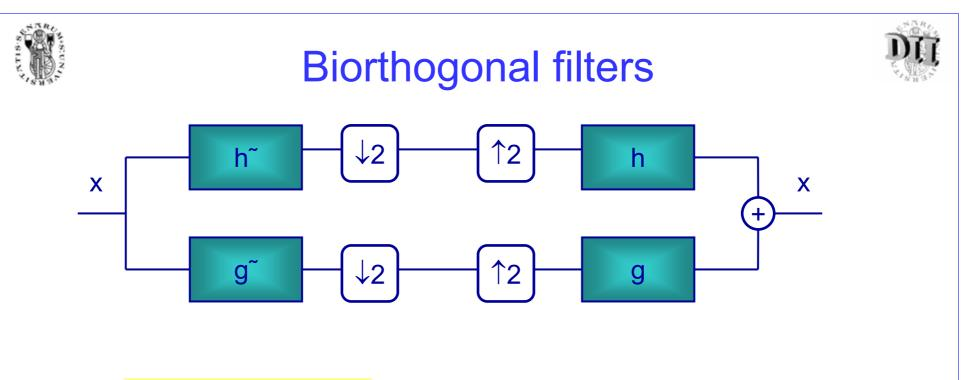
- Orthonormal basis:
 - $\{e_n\}_{n \in \mathbb{N}}$: family of the Hilbert space
 - < e_n , e_p >=0 ∀n≠p
 - $\quad \forall x \in H, \quad \exists \lambda(n) = < x, e_n >$
 - $|e_n|^2 = 1$
 - $x=\sum_n \lambda(n) e_n$





Basis of the Hilbert space

- Riesz bases:
 - $\{e_n\}_{n \in \mathbb{N}}$: linearly independent
 - $\quad \forall y \in H, \quad \exists A {>} 0 \text{ and } B {>} 0 : \quad y {=} \sum_n \lambda(n) \; e_n$
 - $\qquad |y|^2/B \leq \sum_n |\lambda(n)|^2 \leq |y|^2/A$
 - $\lambda(n) = \langle y, e_n^{-} \rangle$
 - $\{\tilde{e_n}\}_{n\in N}$: dual family
 - Biorthogonality relationship: $< e_n, e_p^2 >= \delta(n-p)$
 - $y=\sum_{n} < y, e_{n} > e_{n}$
 - A=B=1 \Rightarrow orthogonal basis



 $h(z)\tilde{h}(z^{-1}) + g(z)\tilde{g}(z^{-1}) = 2$ $h(z)\tilde{h}(-z^{-1}) + g(z)\tilde{g}(-z^{-1}) = 0$

perfect reconstruction alias-free







- Goal: Exploit the correlation structure present in most real life signals to build a sparse approximation
 - The correlation structure is typically local in space (time) and frequency
- Basic idea
 - Split the signal x in its *polyphase* components (even and odd samples)

$$\begin{aligned} x_e &= \left(x_{2k} \right)_{k \in \mathbb{Z}} \\ x_o &= \left(x_{2k+1} \right)_{k \in \mathbb{Z}} \end{aligned}$$

 These two are highly correlated. It is thus natural to use one of them (e.g. the odds) to predict the other (e.g. the even)

$$x_o' = P(x_e)$$
 predicted
 $d = x_o - P(x_e)$ difference or detail

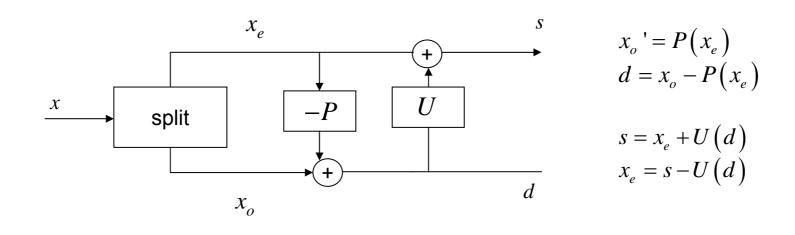
- The operation of computing a prediction and recording the detail we call *lifting step*







- To get a good frequency splitting, the evens are also updated by replacing them with a smoothed version
- Built-in feature of lifting: no matter how P and U are chosen, the scheme is *always invertible* and thus leads to *critically sampled perfect reconstruction filter banks*



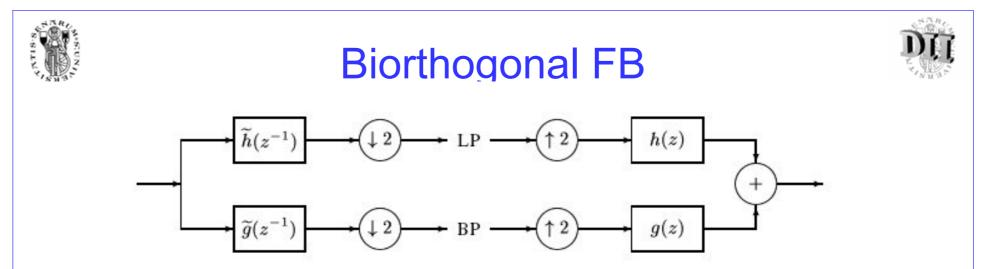


FIGURE 3. Discrete wavelet transform (or subband transform): The forward transform consists of two analysis filters \tilde{h} (low-pass) and \tilde{g} (high-pass) followed by subsampling, while the inverse transform first upsamples and then uses two synthesis filters h (low-pass) and g (high-pass).

 $\tilde{g}(z) = z^{-1}h(-z^{-1})$ $\tilde{h}(z) = -z^{-1}g(-z^{-1})$

(h,g) in the analysis part $h(z^{-1})\tilde{h}(z) + g(z^{-1})\tilde{g}(z) = 2$ $h(-z^{-1})\tilde{h}(z) + g(-z^{-1})\tilde{g}(z) = 0$ (h,g) in the synthesis part $h(z) \,\widetilde{h}(z^{-1}) + g(z) \,\widetilde{g}(z^{-1}) = 2$ $h(z) \,\widetilde{h}(-z^{-1}) + g(z) \,\widetilde{g}(-z^{-1}) = 0.$



Polyphase representation

• Given the biorthoganl filters h and g

$$h(z) = h_e(z^2) + z^{-1}h_o(z^2)$$
$$h_e(z) = \sum_k h_{2k}z^{-k}$$
$$h_o(z) = \sum_k h_{2k+1}z^{-k}$$

even coefficients

odd coefficients

PR condition

$$h_{e}\left(z^{2}\right) = \frac{h(z) + h(-z)}{2}$$
$$h_{o}\left(z^{2}\right) = \frac{h(z) - h(-z)}{2z^{-1}}$$

Polyphase matrix

$$P(z) = \begin{bmatrix} h_e(z) & g_e(z) \\ h_o(z) & g_o(z) \end{bmatrix}$$
$$P(z)\tilde{P}(z^{-1})^t = I$$



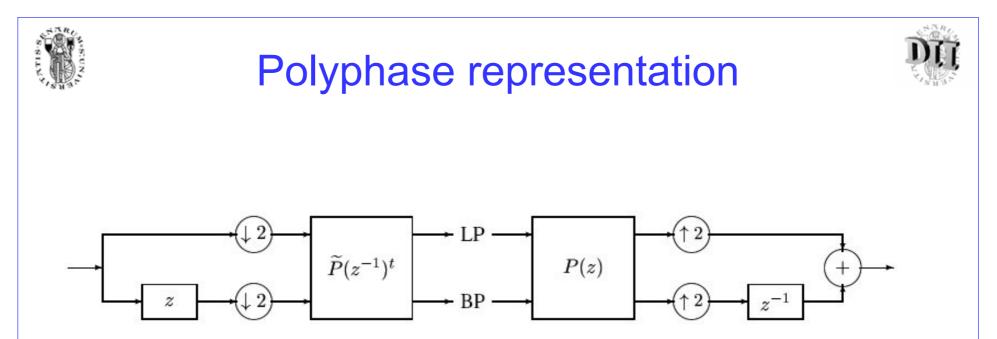


FIGURE 4. Polyphase representation of wavelet transform: first subsample into even and odd, then apply the dual polyphase matrix. For the inverse transform: first apply the polyphase matrix and then join even and odd.



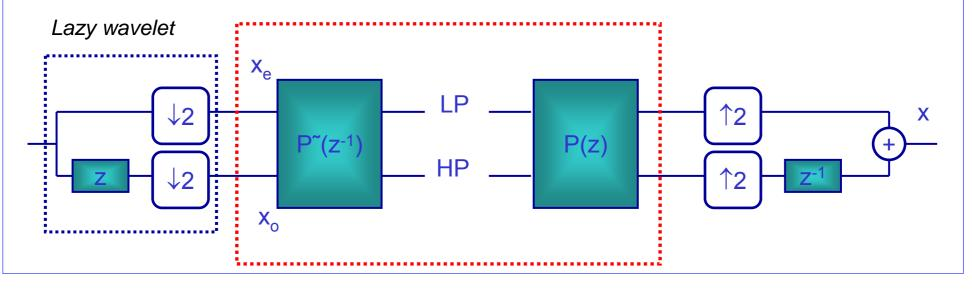


\rightarrow the other way around

- The problem of finding a FIR wavelet transform then amounts to finding a matrix P(z) with determinant =1
- Once the matrix is given, the filters follow
 - One can show that this corresponds to the biorthogonality relations

$$\tilde{g}(z) = z^{-1}h(-z^{-1})$$

$$\tilde{h}(z) = -z^{-1}g(-z^{-1})$$





The lifting scheme



- Definition 1. A filter pair (h,g) is *complementary* if the corresponding polyphase matrix P(z) has determinant 1
 - If (h,g) is complementary, so is (\tilde{h}, \tilde{g})
- Theorem 3 (Lifting). Let (h,g) be complementary. Then, any other finite filter g^{new}(z) complementary to h is of the form

 $g^{new}(z) = g(z) + h(z)s(z^2)$

where s(z) is a Laurent polynomial. Conversely, any filter of this form is complementary to h

• Proof

$$P^{new}(z) = P(z) \begin{bmatrix} 1 & s(z) \\ 0 & 1 \end{bmatrix} \rightarrow \det P^{new}(z) = \det P(z) = 1$$





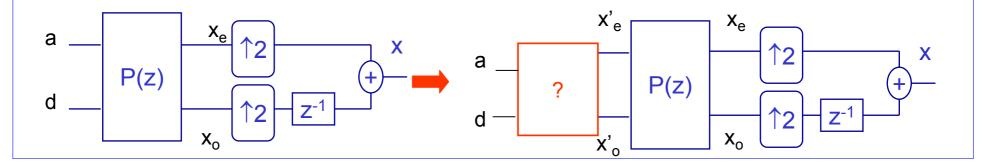
proof and consequences

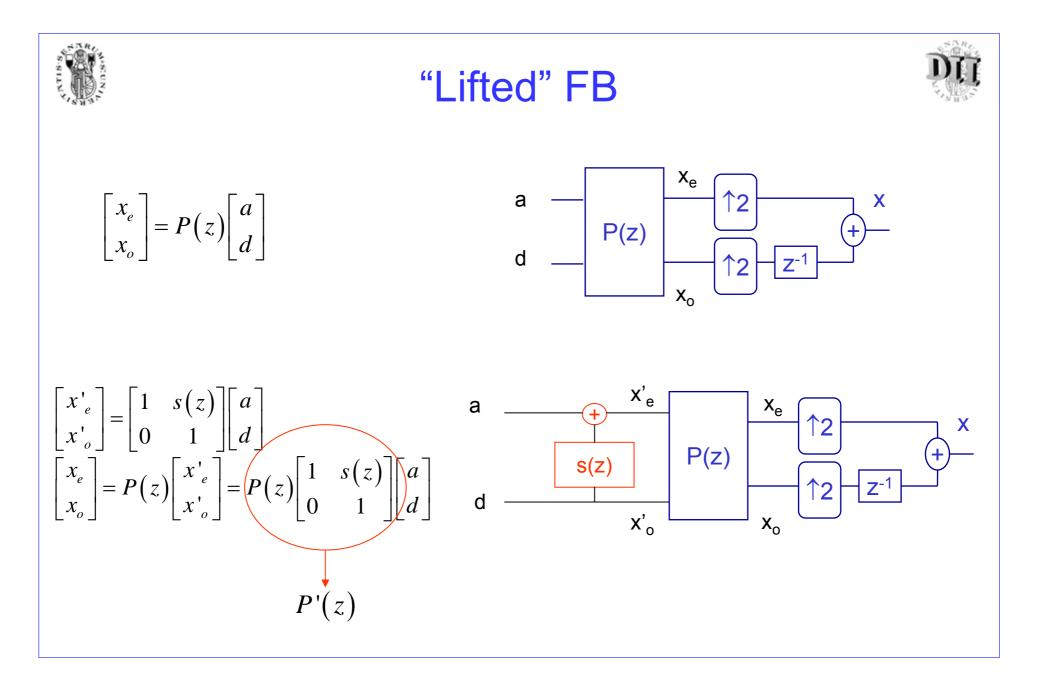
$$g'(z) = g(z) + h(z)s(z^{2})$$

$$\begin{cases} g_{e}'(z) = g_{e}(z^{2}) + h_{e}(z^{2})s(z^{2}) \\ g_{o}'(z) = g_{o}(z^{2}) + h_{o}(z^{2})s(z^{2}) \\ h(z) \text{ is unchanged} \end{cases}$$

$$P'(z) = \begin{bmatrix} h'_{e}(z) & g'_{e}(z) \\ h'_{o}(z) & g'_{o}(z) \end{bmatrix} = \begin{bmatrix} h_{e}(z) & g_{e}(z) + s(z^{2})h_{e}(z) \\ h_{o}(z) & g_{o}(z) + s(z^{2})h_{o}(z) \end{bmatrix} =$$

$$= \begin{bmatrix} h_{e}(z) & g_{e}(z) \\ h_{o}(z) & g_{o}(z) \end{bmatrix} \times \begin{bmatrix} 1 & s(z) \\ 0 & 1 \end{bmatrix} = P(z) \begin{bmatrix} 1 & s(z) \\ 0 & 1 \end{bmatrix}$$







From Swelden's paper



 \Box

Theorem 3 (Lifting). Let (h, g) be complementary. Then any other finite filter g^{new} complementary to h is of the form:

$$g^{\text{new}}(z) = g(z) + h(z) s(z^2),$$

where s(z) is a Laurent polynomial. Conversely any filter of this form is complementary to h.

Proof. The polyphase components of $h(z) s(z^2)$ are $h_e(z) s(z)$ for even and $h_o(z) s(z)$ for odd. After lifting, the new polyphase matrix is thus given by

$$P^{\mathrm{new}}(z) = P(z) \begin{bmatrix} 1 & s(z) \\ 0 & 1 \end{bmatrix}.$$

This operation does not change the determinant of the polyphase matrix.



Analysis FB

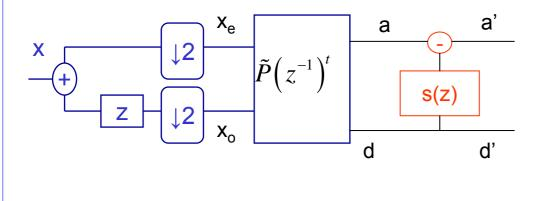


Update

$$\tilde{g}(z) = z^{-1}h(-z^{-1})$$

 $\tilde{h}(z) = -z^{-1}g(-z^{-1})$

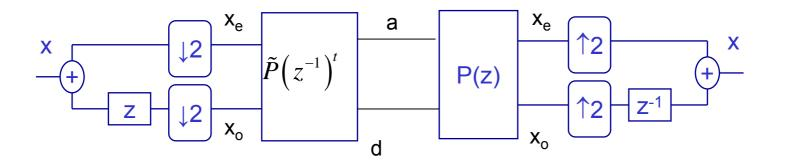
$$\tilde{P}^{new}(z) = \tilde{P}(z) \begin{bmatrix} 1 & 0 \\ -s(z^{-1}) & 1 \end{bmatrix} \rightarrow \tilde{h}^{new}(z) = \tilde{h}(z) - \tilde{g}(z)s(z^{-2})$$

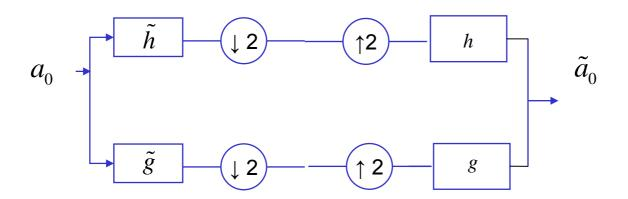


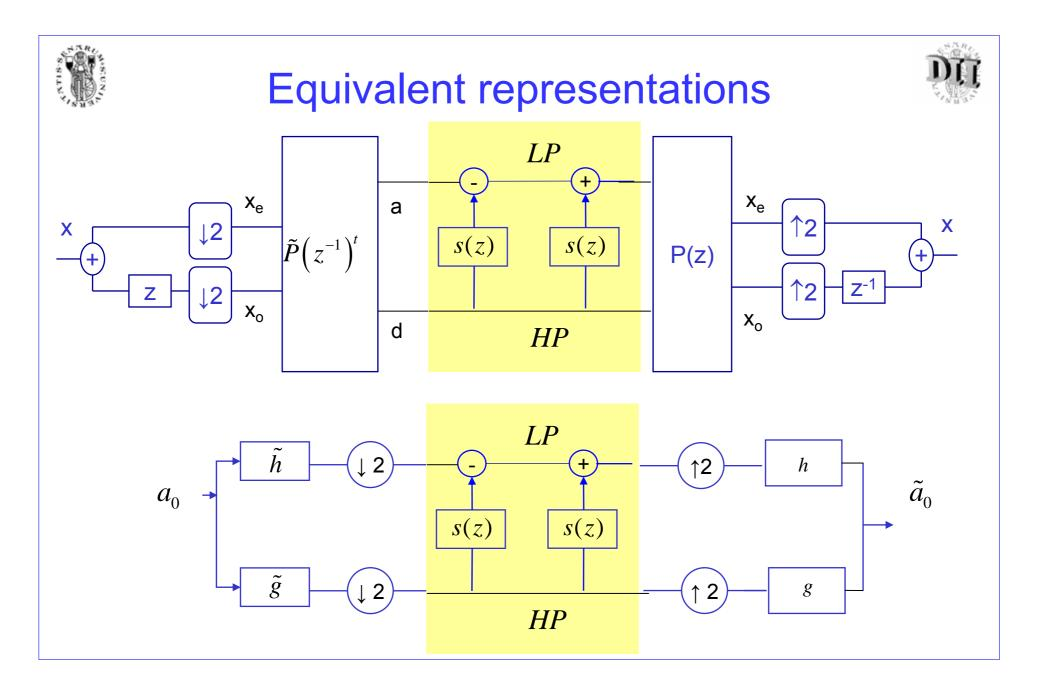


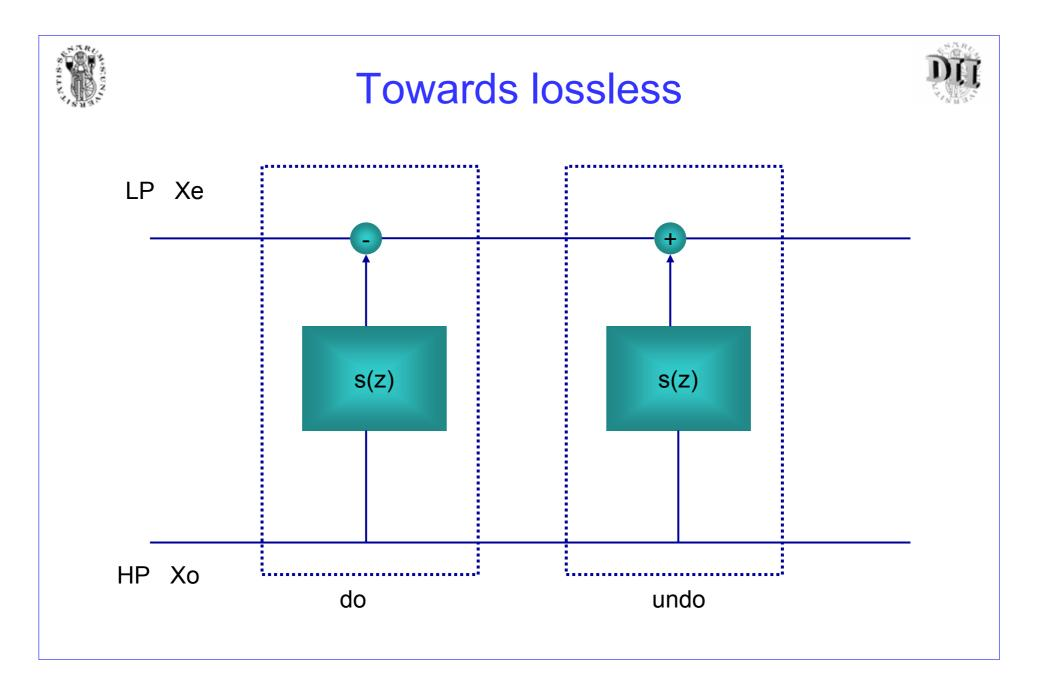


Equivalent representations











Dual lifting



Teorem 4. Let (h,g) be complementary. Then any other filter h_{new}(z) complementary to g is of the form

$$h^{new}(z) = h(z) + g(z)t(z^2)$$

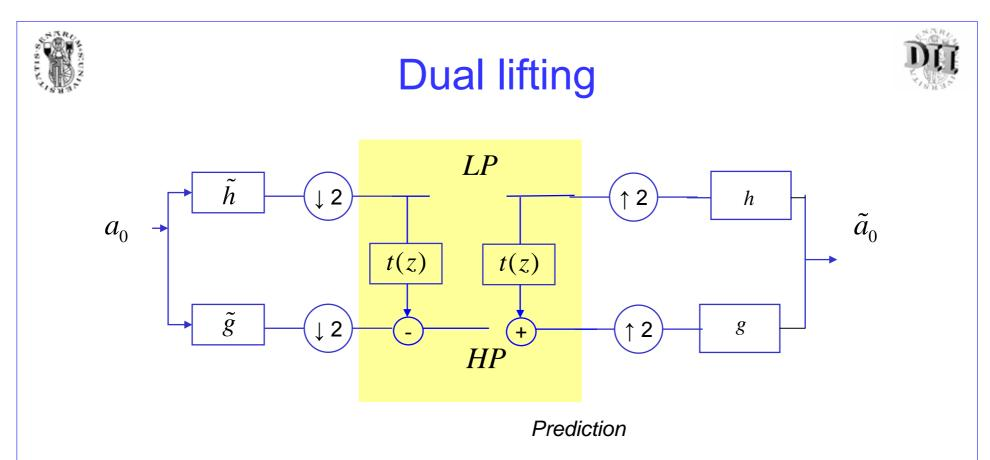
where t(z) is a Laurent polynomial. Conversely, any filter of this form is complementary to g

- New polyphase matrix

$$P^{new}(z) = P(z) \begin{bmatrix} 1 & 0 \\ t(z) & 1 \end{bmatrix}$$

– Dual lifting creates a new \tilde{g} given by

$$\tilde{g}^{new}(z) = \tilde{g}(z) - \tilde{h}(z)t(z^{-2})$$



- *Prediction* steps: the HP coefficients are shaped (lifted) by filtering the LP ones by the filter t(z)
- Update steps: the LP coefficients are shaped by filtering the HP ones by s(z)
- One can start from the lazy wavelet and use lifting to gradually build one's way up to a multiresolution analysis with particular properties



lifting and dual lifting



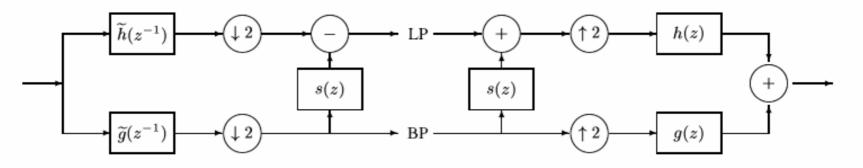


FIGURE 5. The lifting scheme: First a classical subband filter scheme and then lifting the low-pass subband with the help of the high-pass subband.

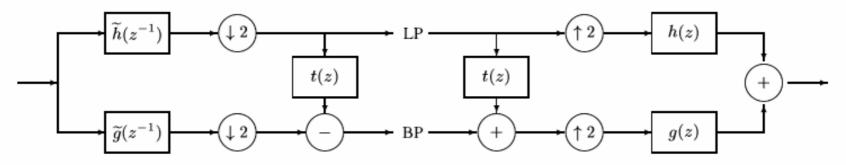


FIGURE 6. The dual lifting scheme: First a classical subband filter scheme and later lifting the high-pass subband with the help of the low-pass subband.



lazy wavalet



The problem of finding an FIR wavelet transform thus amounts to finding a matrix P(z) with determinant one. Once we have such a matrix, $\tilde{P}(z)$ and the four filters for the wavelet transform follow immediately. From (2) and Cramer's rule it follows that

$$\tilde{h}_e(z) = g_o(z^{-1}), \qquad \tilde{h}_o(z) = -g_e(z^{-1}), \qquad \tilde{g}_e(z) = -h_o(z^{-1}), \qquad \tilde{g}_o(z) = h_e(z^{-1}).$$

This implies

$$\widetilde{g}(z) = z^{-1} h(-z^{-1})$$
 and $\widetilde{h}(z) = -z^{-1} g(-z^{-1}).$

The most trivial example of a polyphase matrix is $P(z) = \mathbf{I}$. This results in $h(z) = \tilde{h}(z) = 1$ and $g(z) = \tilde{g}(z) = z^{-1}$. The wavelet transform then does nothing else but subsampling even and odd samples. This transform is called the polyphase transform, but in the context of lifting it is often referred to as the Lazy wavelet transform [44]. (The reason is that the notion of the Lazy wavelet can also be used in the second generation setting.)



Lifted basis functions



Lifting

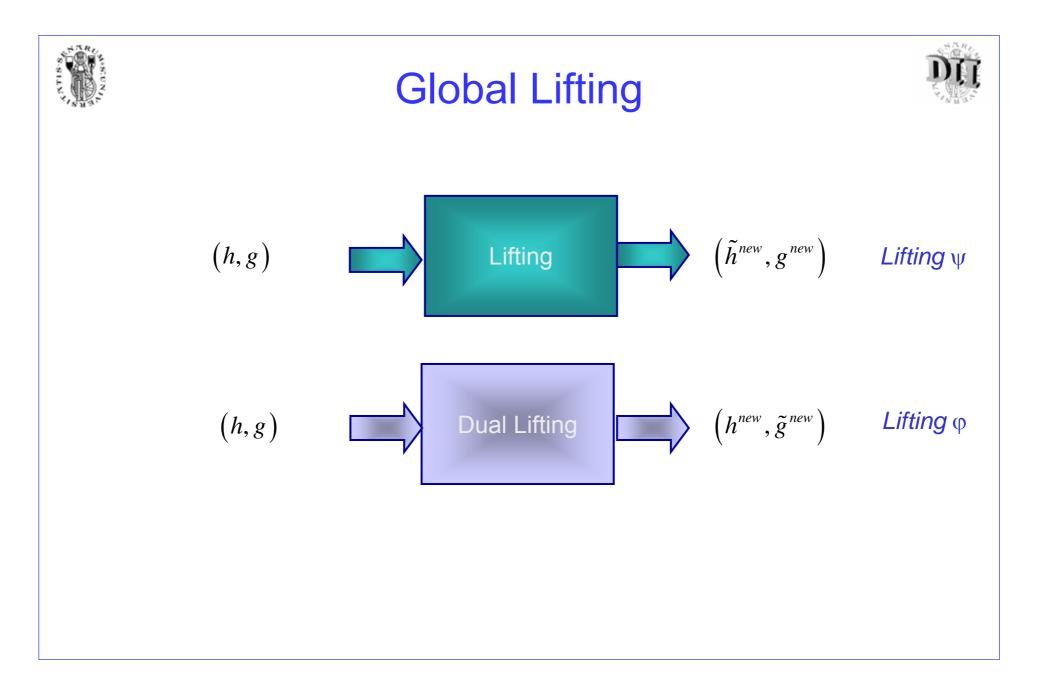
$$\tilde{h}^{new}(z) = \tilde{h}(z) - \tilde{g}(z)s(z^{-2})$$

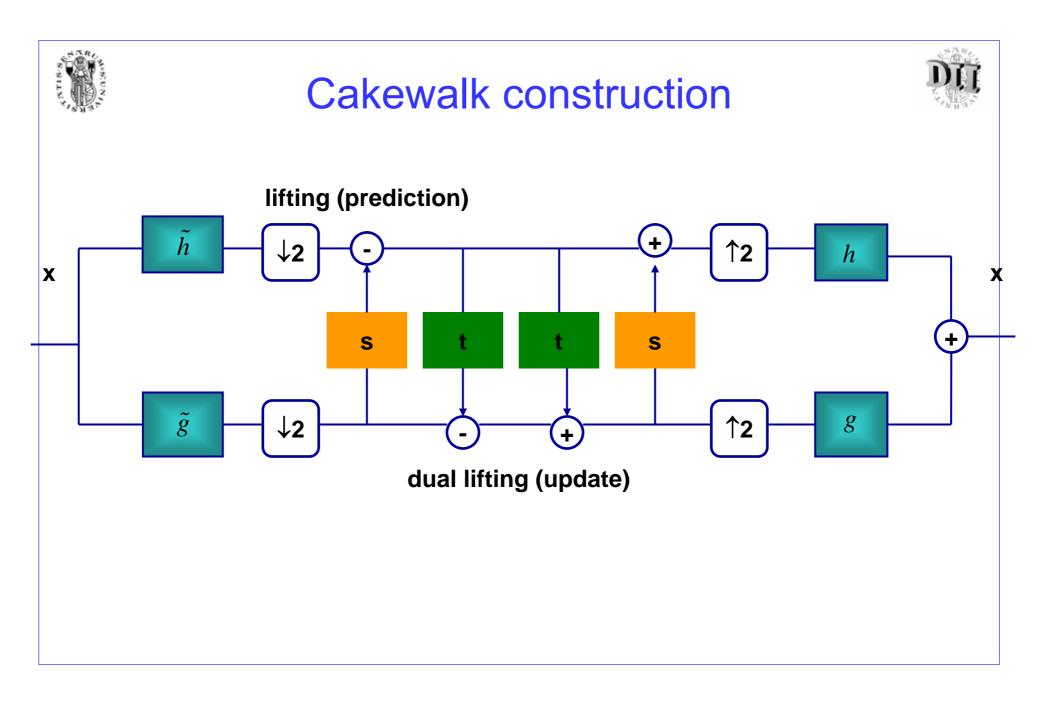
$$g^{new}(z) = g(z) + h(z)s(z^{2})$$

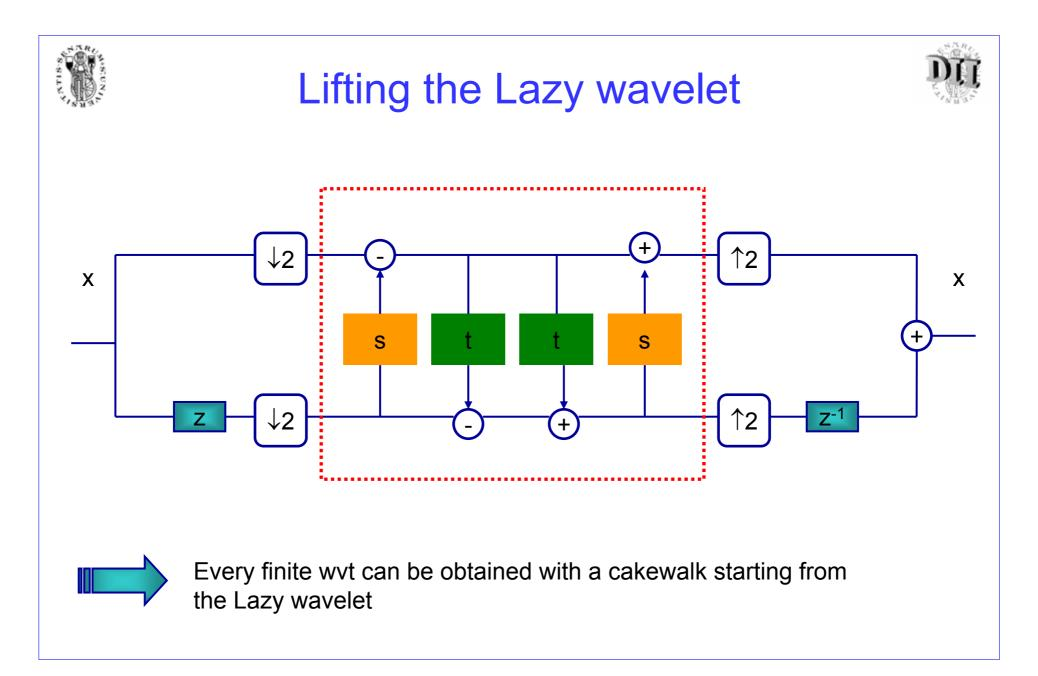
does not change \rightarrow lifting the wavelet through s(z)

• Dual lifting does not change \rightarrow lifting the basis function through t(z)

$$h^{new}(z) = h(z) + \underbrace{g(z)}_{f} t(z^{2})$$
$$\tilde{g}^{new}(z) = \tilde{g}(z) - \tilde{h}(z)t(z^{-2})$$













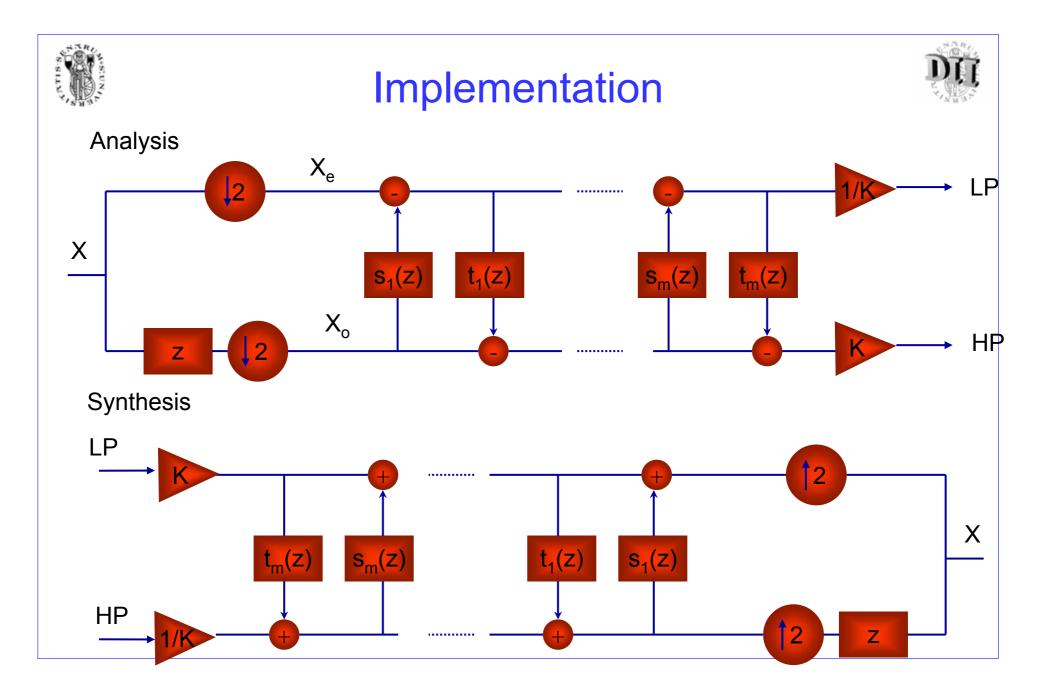
• Theorem 7. Given a complementary filter pair (h,g), then there always exist Laurent polynomials $s_i(z)$ and $t_i(z)$ for i=1,...,m and a non-zero constant K so that

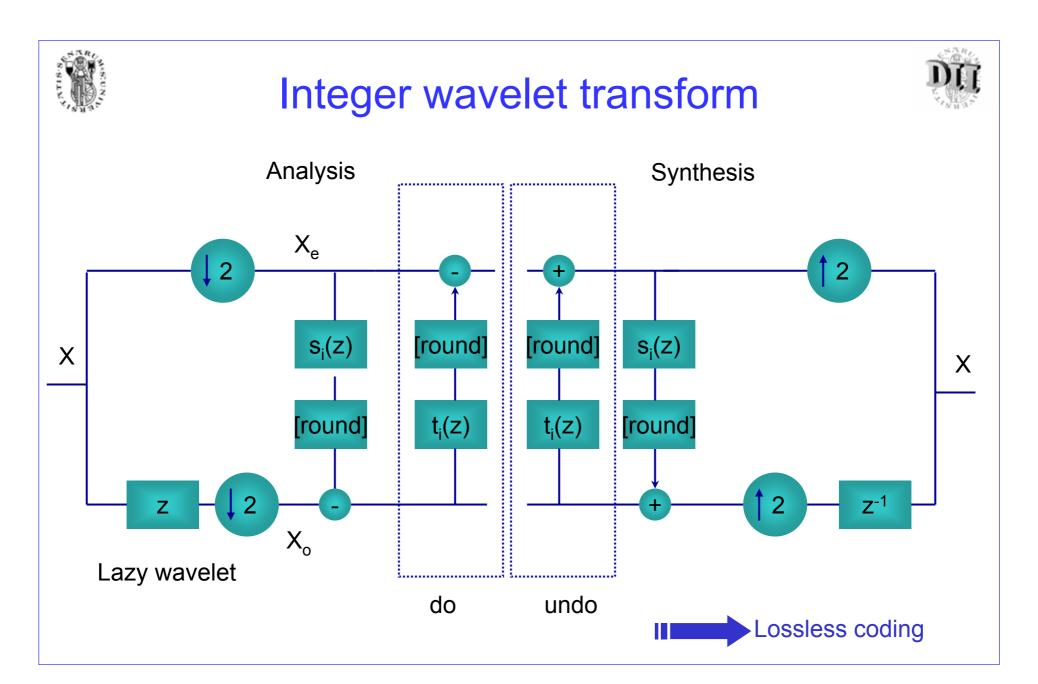
$$P(z) = \prod_{i=1}^{m} \begin{bmatrix} 1 & s_i(z) \\ 0 & 1 \end{bmatrix} \begin{bmatrix} 1 & 0 \\ t_i(z) & 1 \end{bmatrix} \begin{bmatrix} K & 0 \\ 0 & \frac{1}{K} \end{bmatrix}$$

The dual polyphase matrix is given by

$$\tilde{P}(z) = \prod_{i=1}^{m} \begin{bmatrix} 1 & 0 \\ -s_i(z^{-1}) & 1 \end{bmatrix} \begin{bmatrix} 1 & -t_i(z^{-1}) \\ 0 & 1 \end{bmatrix} \begin{bmatrix} 1/K & 0 \\ 0 & K \end{bmatrix}$$

- Every finite filter wavelet transform can be obtained by starting with the lazy wavelet followed by m lifting and dual lifting steps, followed by a scaling
- The prediction and update steps are found by factorization of the polyphase matrix

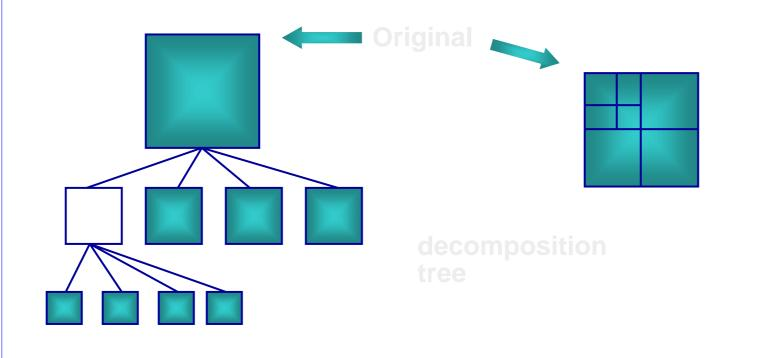






Fully in-place implementation

- Odd samples are used to *predict* even samples and viceversa
 - The original memory locations can be overwritten

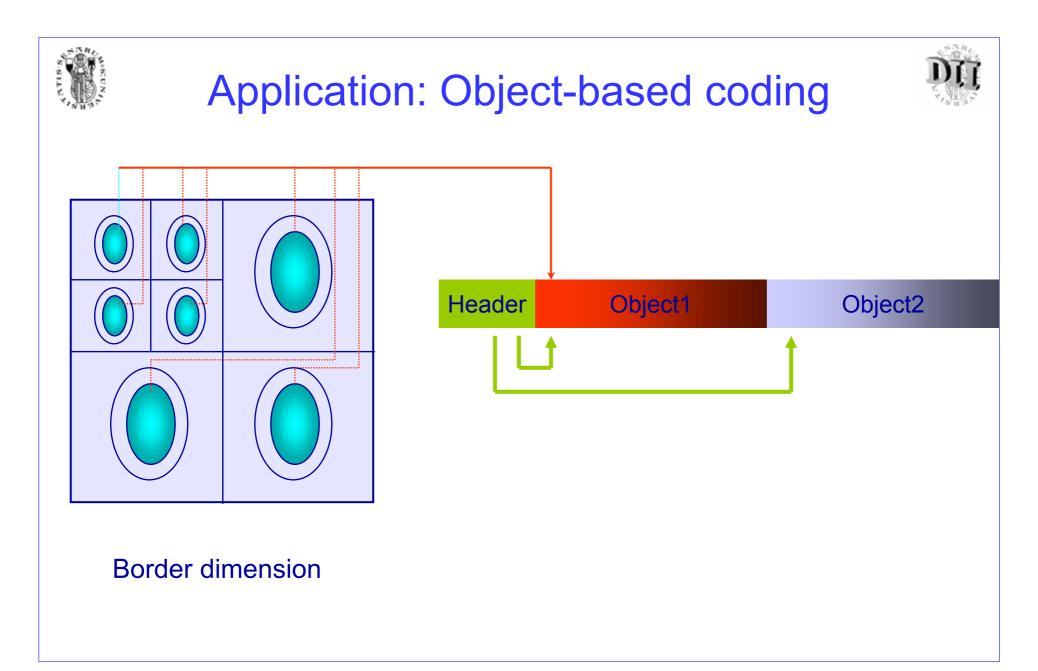








- Biorthogonal (FIR) wavelets
- Perfect reconstruction ensured for any signal extension at borders
- Faster, fully in-place implementation
- Reduced computational complexity
- Non-linear lifting
- All operations within one lifting step can be done entirely parallel while the only sequential part is the order of the lifting operations
- Allows wavelets mapping integers to integers, important for hardware implementation and lossless coding
- Allows for adaptive wavelet transforms (i.e. wavelets on the sphere)







Appendix

Laurent polynomials [sweldens paper]



Filters and Laurent polynomials



A filter h is a linear time invariant operator and is completely determined by its *impulse response*: $\{h_k \in \mathbf{R} \mid k \in \mathbf{Z}\}$. The filter h is a Finite Impulse Response (FIR) filter in case only a finite number of filter coefficients h_k are non-zero. We then let k_b (respectively k_e) be the smallest (respectively largest) integer number k for which h_k is non-zero. The z-transform of a FIR filter h is a Laurent polynomial h(z) given by

$$h(z) = \sum_{k=k_b}^{k_e} h_k \, z^{-k}.$$

In this paper, we consider only FIR filters. We often use the symbol h to denote both the filter and the associated Laurent polynomial h(z). The *degree* of a Laurent polynomial h is defined as

$$|h| = k_e - k_b$$

So the length of the filter is the degree of the associated polynomial plus one. Note that the polynomial z^p seen as a Laurent polynomial has degree zero, while as a regular polynomial it would have degree p. In order to make consistent statements, we set the degree of the zero polynomial to $-\infty$.

The set of all Laurent polynomials with real coefficients has a commutative ring structure. The sum or difference of two Laurent polynomials is again a Laurent polynomial. The product of a Laurent polynomial of degree l and a Laurent polynomial of degree l' is a Laurent polynomial of degree l + l'. This ring is usually denoted as $\mathbf{R}[z, z^{-1}]$.



Laurent polynomials



Within a ring, exact division is not possible in general. However, for Laurent polynomials, division with remainder is possible. Take two Laurent polynomials a(z) and $b(z) \neq 0$ with $|a(z)| \ge |b(z)|$, then there always exists a Laurent polynomial q(z) (the quotient) with |q(z)| = |a(z)| - |b(z)|, and a Laurent polynomial r(z) (the remainder) with |r(z)| < |b(z)| so that

$$a(z) = b(z) q(z) + r(z).$$

We denote this as (C-language notation):

$$q(z) = a(z) / b(z)$$
 and $r(z) = a(z) \% b(z)$.

If |b(z)| = 0 which means b(z) is a monomial, then r(z) = 0 and the division is exact. A Laurent polynomial is invertible if and only if it is a monomial. This is the main difference with the ring of (regular) polynomials where constants are the only polynomials that can be inverted. Another difference is that the long division of Laurent polynomials is not necessarily unique. The following example illustrates this.



Laurent polynomials



Example 1. Suppose we want to divide $a(z) = z^{-1} + 6 + z$ by b(z) = 4 + 4z. This means we have to find a Laurent polynomial q(z) of degree 1 so that r(z) given by

$$r(z) = a(z) - b(z) q(z)$$

is of degree zero. This implies that b(z) q(z) has to match a(z) in two terms. If we let those terms be the term in z^{-1} and the constant then the answer is $q(z) = 1/4 (z^{-1} + 5)$. Indeed,

$$r(z) = (z^{-1} + 6 + z) - (4 + 4z)(1/4z^{-1} + 5/4) = -4z.$$

The remainder thus is of degree zero and we have completed the division. However if we choose the two matching terms to be the ones in z and z^{-1} , the answer is $q(z) = 1/4(z^{-1} + 1)$. Indeed,

$$r(z) = (z^{-1} + 6 + z) - (4 + 4z)(1/4z^{-1} + 1/4) = 4.$$

Finally, if we choose to match the constant and the term in z, the solution is $q(z) = 1/4 (5 z^{-1} + 1)$ and the remainder is $r(z) = -4 z^{-1}$.